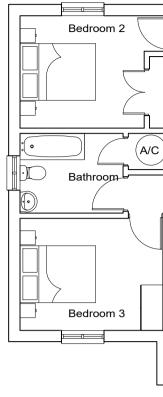
Wealden Homes

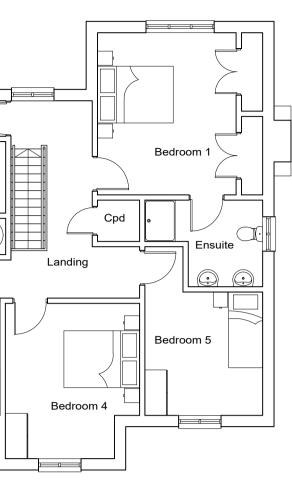
Living Room Dining – Utiliity– Cpd Study / TV Hal Kitchen • _ _ _ _ _ 0 0

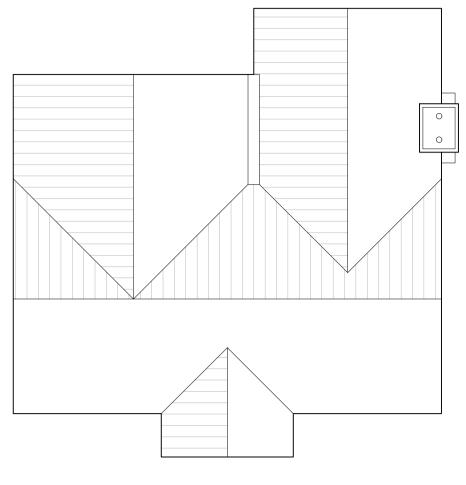




First Floor Plan







Roof Plan







Side Elevation

NOTES:

Do Not Scale.

Report all discrepancies, errors and omissions.

Verify all dimensions on site before commencing any work on site or preparing shop drawings.

All materials, components and workmanship are to comply with the relevant British Standards, Codes of Practice, and appropriate manufacturers recommendations that from time to time shall apply.

For all specialist work, see relevant drawings.

This drawing and design are copyright of Clague LLP Registration number OC335948.



2016/02/09 2016/02/10 2016/06/30

Date

Description Planning Submission Issue Minor Amendments Amended following layout amendments

AMENDED

Project Title

Wealden Homes Proposed residential development at Bentlett's Scrap Yard Claygate Road

Drawing Description

Plots 8 & 22 Plans & Elevations

Scale	Drawn by
1:100 @ A1	JN
Date	Checked by
January 2016	MC

CLAGUE ARCHITECTS

62 Burgate, Canterbury Kent CT1 2BH 01227 762060 1 Kinsbourne Court, Luton Road, Harpenden, Hertfordshire Al5 3BL 01582 765102 4th Floor, 99 Charterhouse Street London EC1M 6HR 0203 597 6112 CANTERBURY LONDON HARPENDEN

Revision

10m

22504A/504

Drawing Number

P3