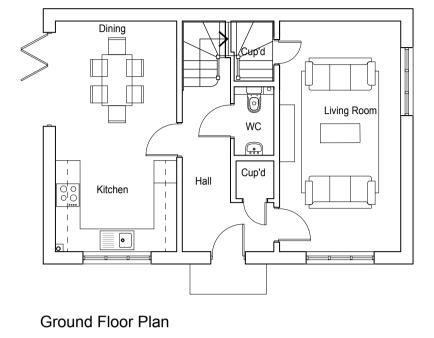
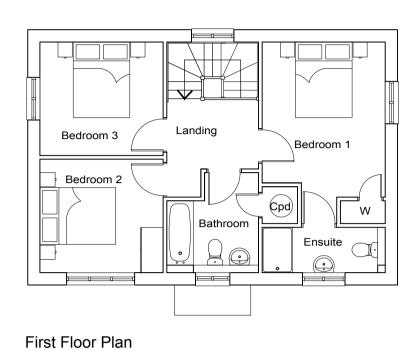
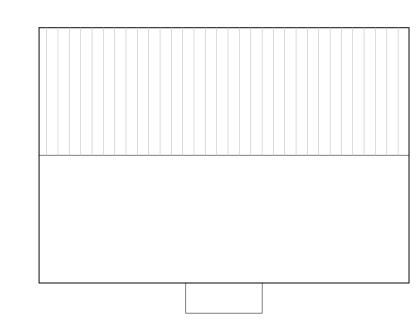
Wealden Homes



Front Elevation





Side Elevation

1:100

Roof Plan

Side Elevation

NOTES:

Do Not Scale.

Report all discrepancies, errors and omissions.

Verify all dimensions on site before commencing any work on site or

preparing shop drawings. All materials, components and workmanship are to comply with the

relevant British Standards, Codes of Practice, and appropriate manufacturers recommendations that from time to time shall apply.

For all specialist work, see relevant drawings. This drawing and design are copyright of Clague LLP Registration number OC335948.

2016/02/09 Planning Submission Issue

Project Title

Wealden Homes

Proposed residential development at Bentlett's Scrap Yard Claygate Road

Drawing Description 3 Bed Detached

Plot 19 Plans & Elevations

Drawn by 1:100 @ A1 January 2016 MC

CLAGUE ARCHITECTS

62 Burgate, Canterbury Kent CT1 2BH

01227 762060

01582 765102

0203 597 6112

1 Kinsbourne Court, Luton Road, Harpenden, Hertfordshire Al5 3BL

4th Floor, 99 Charterhouse Street London EC1M 6HR

CANTERBURY

LONDON HARPENDEN

Rear Elevation