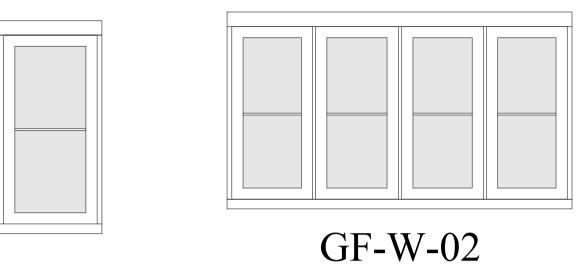
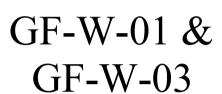

Window Schedule






GF-W-04



GF-W-05 & GF-W-06



GF-W-07

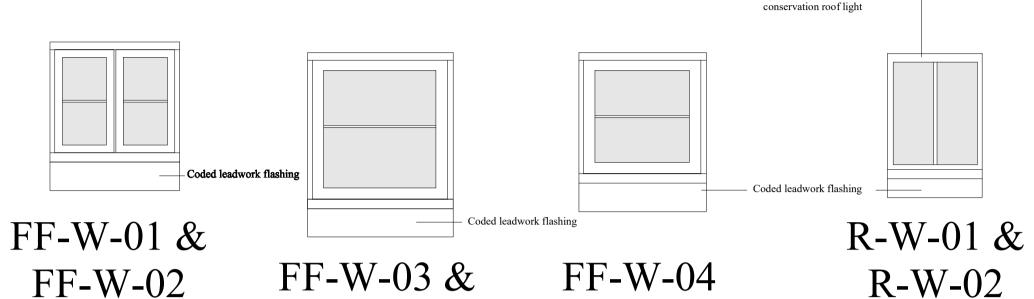
All existing windows to be

replaced. All replacement and

new windows (excluding

skylights) to be white painted

timber, including cills



L-W-01

R-W-02

Black painted metal framed

No work to commence until all planning or listed building conditions have been approved. All work to be carried out in accordance with the approved drawings / planning and listed building consent.

DO NOT SCALE FROM DRAWINGS EXCEPT

Check and verify all dimensions on working drawings before commencing work on site. All measurements are to structural elements unless

Report all discrepancies, errors or omissions between drawings, site conditions and all other documents to Stephen Langer Associates Ltd.

Please read this drawing in conjunction with all other architects', consultants' and subcontractors'

Sanitaryware is indicative only. Drainage is indicative and final design by contractor. Final electric design by contractor and to be installed by NICEIC registered contractor. Plumbing and heating

final design by contractor and should only be installed by a registered contractor. Gas connections

to be installed by a Gas Safe engineer and any

stoves, fires and Agas etc by a HEATAS registered body. All above to be reviewed by Stephen Langer Associates Ltd (not approved) prior to installation.

Listed Buildings may need underpinning and this

Please ensure drawings are printed to correct scale (check against scale bar on drawing) - Stephen Langer Associates Ltd are not responsible for

This drawing is issued on condition that it is not

copied, reprinted or disclosed to a third party without the prior written consent of Stephen Langer

will require Listed Building Consent.

printing errors.

Associates Ltd.

Materials, components & workmanship are to meet or exceed the requirements of current Building Regulations, British Standards codes of practice, and the appropriate manufacturer's recommendations.

FOR PLANNING PURPOSES.

otherwise stated.

Clients, Designers and Contractors must be aware of their duties under the Construction (Design and Management) Regulations 2015 (came into force on the 6th April 2015).

This drawing and design are copyright. © Stephen Langer Associates Ltd.



FIRST FLOOR & LOFT WINDOW:

Window cills are below 800mm, therefore they must have restrictors fitted as well as comprise toughened glass. FF-W-01 is an emergency egress windows and should have restrictors which can be overriden in case of emergency

IMPORTANT: All joinery to be agreed with the Clients before manufacture and installation

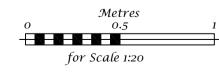
Door Schedule

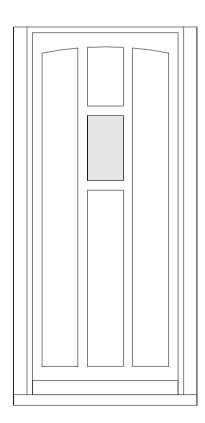
ALL REPLACEMENT WINDOWS TO SIT WITHIN **EXISTING WINDOW STRUCTURAL OPENING**

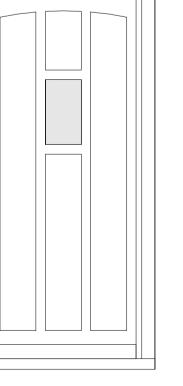
Please note joinery profiles to match approved by Local planning authority. Joinery to be shown to Client for confirmation prior to production

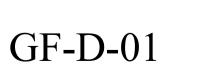
Note: Contractor to check dimensions / condition of structure on site before construction commences

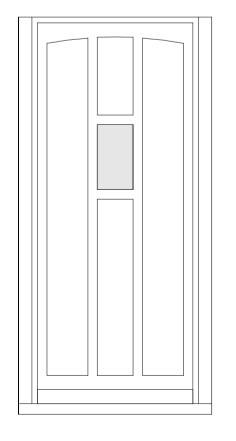
> All new joinery to approved by the Local Planning Authority prior to installation, as per Condition 3








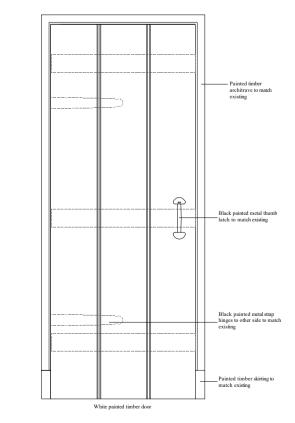




GF-D-02




GF-D-03




Typcial new and replacement internal door

All external doors to be exposed timber framed



GF-D-01 Up & over garage door



GF-D-02

The Pest House,

Drawing Description:

Date: November 2019 Scale: 1:20 @ A1

Drawn by: DAW

19045 - WK - 07

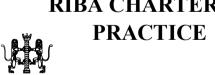
Rev. A



Revisions as discussed Date

Rev. Description

STEPHEN LANGER **ARCHITECTS** RIBA CHARTERED



YORK COTTAGE, MAJOR YORKS ROAD,

ROYAL TUNBRIDGE WELLS, KENT. TN2 5TP TEL. (01892) 524 555 FAX. (01892) 524 666

EMAIL admin@stephenlanger.co.uk Template version: 2.00 - 05.07.2018

Project:

Claygate Road, Yalding, ME18 6BB

Proposed Window & Door Schedule

Drawing Number: